Equality or Equity: Which One Will We Feed?



Jeff Duncan-Andrade, PhD
Professor
San Francisco State University
Twitter: @JDuncanAndrade
Email: jandrade@sfsu.edu

Equality or Equity?

Equality








Equality







































Is this equal?







Taiyari

Hyper-testing

Technocratic relationships

What Has
(In)Equality Gotten
Us?

Lack of teachers of color

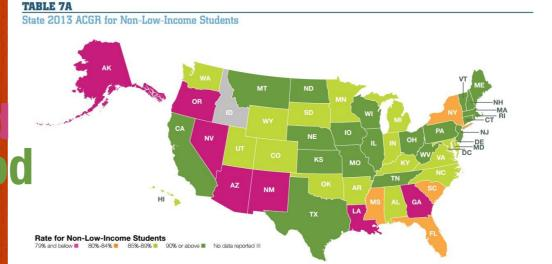
Lack of male teachers

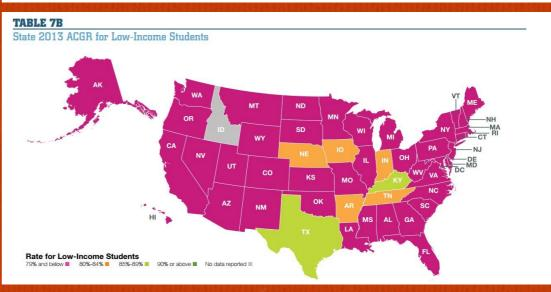
■ Bad ■ Good

High teacher turnover

School to prison pipeline

Widening gaps





Emphasis on outcome over process

ACGR is Adjusted Cohort Graduation Rate (see National Center for Education Statistics)

Hyper-testing

Technocatic relationships

What Has (In)Equality Gotten Us?

Lack of teachers of color

Lack of male teachers

High teacher turnover

School to prison pipeline

Widening gaps

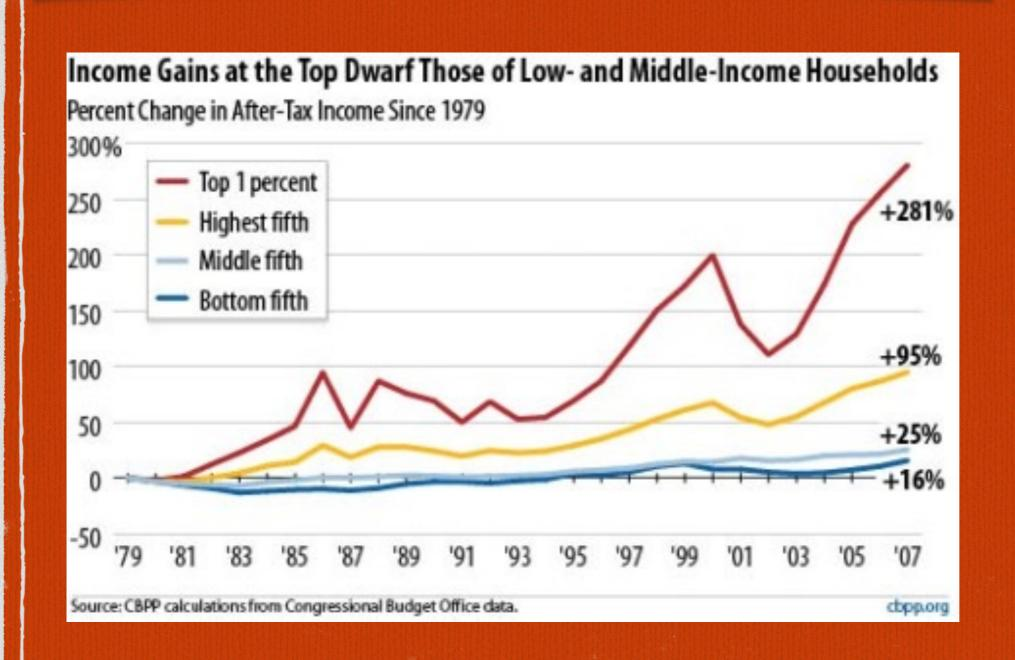




Emphasis on outcome over process

ACGR is Adjusted Cohort Graduation Rate (see National Center for Education Statistics)

Largest income gap in the history of the industrialized world (Reich, 2013)



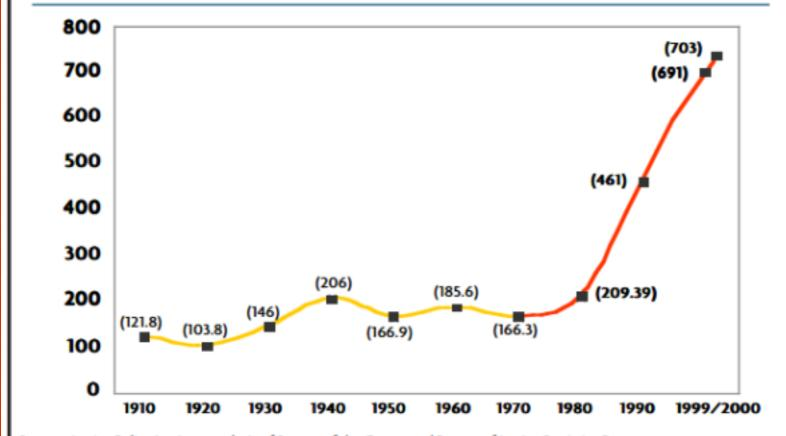
m)Equality Gotten Us?

Highest per capita incarceration rate in history of industrialized world (703:100,000)

(International Center for Prison Studies, 2015)



America's incarceration rate is nearly 7 times what it was at the beginning of the century, and is three times what it was in 1980



Source: Justice Policy Institute analysis of Bureau of the Census and Bureau of Justice Statistics Data

GLOBAL PEACE INDEX 2015

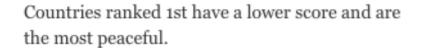
Global Rankings

Share this









# *		$\textbf{Country} \; \mathbin{\hat{\circ}} \;$	Score \$
1	+	Iceland	1.148
2	+	Denmark	1.150
3		Austria	1.198
4	206	New Zealand	1.221
5	+	Switzerland	1.275
6		Finland	1.277
7	•	Canada	1.287
8	•	Japan	1.322
9	204	Australia	1.329
10		Czech Republic	1.341
11	4	Portugal	1.344
12		Ireland	1.354
13	+	Sweden	1.360
14		Belgium	1.368
15		Slovenia	1.378



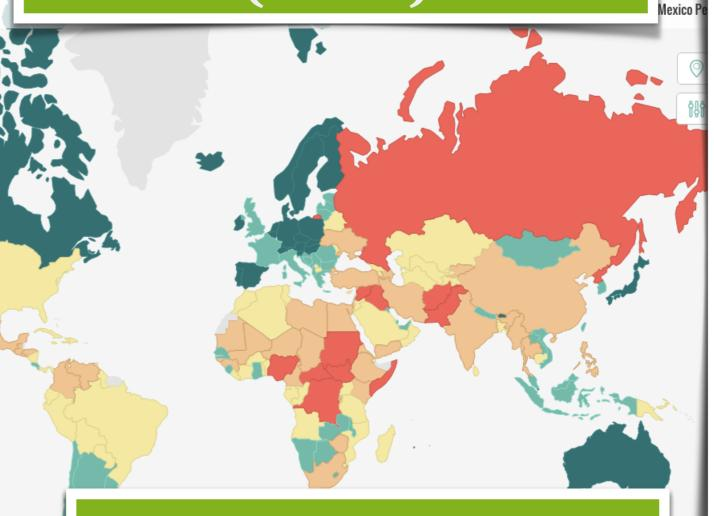
Gotten

× 1.944 Macedonia (FYR) 1.944 Togo 1.947 Nicaragua 1.947 Oman 1.952 Tunisia 1.958 Benin 1.963 Liberia 1.973 Georgia Mozambique 1.976 80 Equatorial Guinea 1.987 1.988 Cuba 1.994 Burkina Faso 83 1.997 Bangladesh 1.997 Ecuador Morocco 2.002 Kazakhstan 2.008 2.020 Angola 2.023 Paraguay Bolivia 2.025 2.028 Armenia 2.029 Guyana 2.02 Peru United States of America Saudi Arabia Papua New Guinea 2.064 2.070 Trinidad and Tobago

Haiti

2.074

Ranked 94th Global Peace Index (2015)



#94: United States

2020 GLOBAL PEACE INDEX

() #121: United States

RANK	COUNTRY	SCORE	CHANGE	RANK	COUNTRY	SCORE	CHANGE	RANK	COUNTRY	SCORE	CHANGE
84	Peru	2.066	^ 3	112	Djibouti	2.215	♦ 6	138	Niger	2.608	4 11
85	Kosovo	2.07	4 6	113	El Salvador	2.243	4 2	139	India	2.628	^ 2
=86	Bolivia	2.074	4 3	114	Thailand	2.245	4 1	140	Colombia	2.646	^ 3
=86	Ouba Cuba	2.074	1 2	115	Guatemala	2.267	1	141	Cameroon	2.65	4 1
88	 Trinidad and Tobago 	2.078	1 4	116	Turkmenistan	2.276	4 1	142	Iran	2.672	↓ 5
89	Guinea	2.082	1 7	=117	Algeria	2.287	↔	143	Palestine	2.699	4 1
90	Ecuador	25	↓ 17	=117	Mauritania	2.287	1	144	Mali	2.729	\longleftrightarrow
91	Angola		2	119	Honduras	2.288	1 4	145	Israel	2.775	1
92	T unisia	2.09		120	Azerbaijan	2.3	1 2	146	Lebanon	2.828	1 2
93	Kyrgyz Republic	2.094	1 Z	121	United States of	2.307	↔	147	Nigeria	2.865	\longleftrightarrow
94	Belarus	2.111	1 4	121	America	2.307		148	Ukraine	2.927	1
=95	Gabon	2.116	↓ 1	122	Burkina Faso	2.316	↓ 13	149	Venezuela	2.936	4 4
=95	Georgia	2.116	1 4	123	South Africa	2.317	1 3	150	Turkey	2.959	^ 2
97	Bangladesh	2.121	1 7	124	Republic of the	2.343	1	151	North Korea	2.962	4 1
98	Lesotho	2.131	↑ 5	124	Congo	2.040		152	Pakistan	2.973	1
=99	Armenia	2.135	1 5	125	Kenya	2.375	₩ 3	153	Sudan	3.043	4 2
=99	Mozambique	2.135	1 2	126	Brazil	2.413	↓ 3	154	Russia	3.049	↔
=101	Guinea-Bissau	2.157	1 9	127	Myanmar	2.424	1 2	155	Central African	3.237	^ 3
=101	Papua New Guinea	2.157	4 5	128	Saudi Arabia	2.443	1 3		Republic	0.207	
103	Uzbekistan	2.158	↓ 1	129	Philippines	2.471	1 6	156	Democratic Republic	3.243	↔
104	China	2.166	4 4	130	Egypt	2.481	4 2		of the Congo		
105	Oote d' Ivoire	2.169	1 7	131	Zimbabwe	2.485	↓ 1	157	Libya	3.258	\leftrightarrow
106	Benin	2.182	4 35	132	Burundi	2.506	1 6	158	Somalia	3.302	↓ 3
107	Tajikistan	2.188	1	133	Ethiopia	2.526	^ 3	159	Yemen	3.411	\leftrightarrow
108	O Togo	2.201	₩ 3		Chad	2.538	↓ 1	160	South Sudan	3.447	1
109	Uganda	2.202	₩ 3	135	Nicaragua	2.553	4 15	161	• Iraq	3.487	4 1
110	Bahrain	2.209	1 9	136	Eritrea	2.567	^ 3	162	Syria	3.539	+
111	Haiti	2.211	↓ 18	137	Mexico	2.572	₩ 3	163	Afghanistan	3.644	—



(\$\frac{1}{2}\$) #122: United States

JDED		_,	BECKER STREET	
11:	3 Thailand	2.205	† 5	14
114	4 Uganda	2.219	† 3	14
11	5 Togo	2.239	↓ 4	14
110	6 Kenya	2.254	† 9	14
11	7 — Belarus	2.285	1 19	14
118		2.29	† 1	14
119	4 <u> </u>	2.291	† 4	14
12	_	2.31	† 2	14
A-				14
12			+ 0	14
12	2	2.337	↓ 2	
				15
12	3 South Africa	2.344	† 1	15
12	4 Honduras	2.371	↓8	15
	114 115 116 117 118 119 120 121 121	114 Uganda 115 Togo 116 Kenya 117 Belarus 118 Mauritania 119 Republic of the Congo 120 Algeria 121 Azerbaijan 122 United States of America 123 South Africa	114 Uganda 2.219 115 Togo 2.239 116 Kenya 2.254 117 Belarus 2.285 118 Mauritania 2.29 119 Republic of the Congo 2.291 120 Algeria 2.31 121 Azerbaijan 2.334 122 United States of America 2.337 123 South Africa 2.344	114 Uganda 2.219 † 3 115 Togo 2.239 ↓ 4 116 Kenya 2.254 † 9 117 Belarus 2.285 ↓ 19 118 Mauritania 2.29 † 1 119 Republic of the Congo 2.291 † 4 120 Algeria 2.31 † 2 121 Azerbaijan 2.334 ↓ 6 122 United States of America 2.337 ↓ 2 123 South Africa 2.344 † 1

ST. JAMES, WESTMINSTER.

The GOVERNORS and DIRECTORS of the POOR

HEREBY GIVE NOTICE,

That, with the view of affording prompt and Gratuitous assistance to Poor Persons resident in this Parish, affected with Bowel Complaints and

CHOLERA,

The following Medical Gentlemen are appointed, either of whom may be immediately applied to for Medicine and Attendance, on the occurrence of those Complaints, viz.—

Mr. FRENCH, 41, Gt. Marlborough St.

Mr. HOUSLEY, 28, Broad Street.

Mr. WILSON, 16, Great Ryder St.

Mr. JAMES, - 49, Princes Street. Mr. DAVIES, 25, Brewer Street.

SUGGESTIONS AS TO FOOD, CLOTHING, &c.

Regularity in the Hours of taking Meals, which should consist of any description of wholesome Food, with the moderate use of sound Beer.

Abstinence from Spiritnous Liquors.

Warm Clothing and Cleanliness of Person.

The avoidance of unnecessary exposure to Cold and Wet, and the wearing of Dump Clothes, or Wet Shoes.

Regularity in obtaining sufficient Rest and Sleep.

Cleanliness of Rooms, which should be aired by opening the Windows in the middle of each day.

By Order of the Board,

GEORGE BUZZARD,

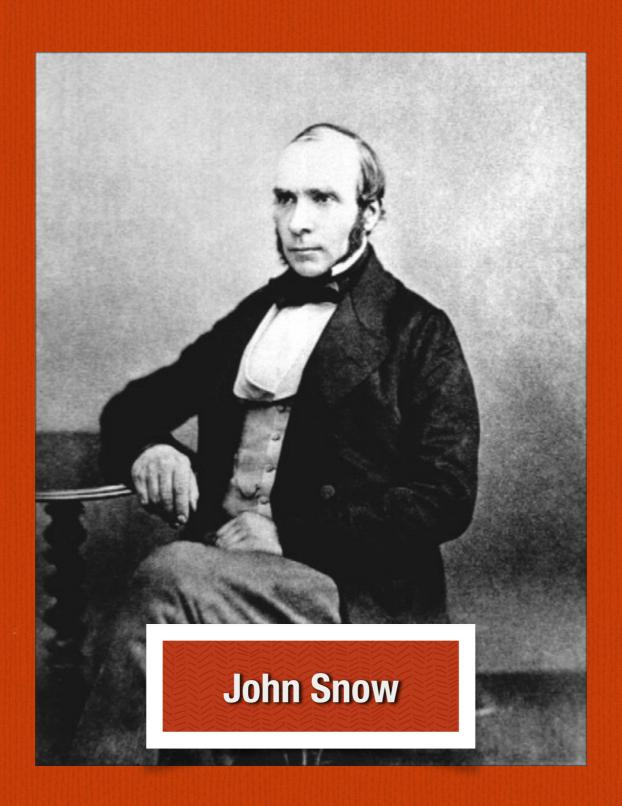
Pancensa Orrest, Polend Street, 242 November, 1853. Clerk.

It is requested that this Paper be taken care of, and placed where it can be easily referred to.


A STOCKAS, PRINTER, & SEATER STREET, COLUMN PATREE.

London, England circa 1854















Equity





Hungry

Equity




Hungry





Thirsty

Getting What We Need When We Need It




Equity



Equity





Hungry




Thirsty



Hella Thirsty

Getting What We Need When We Need It




Equity



Equity





Hungry



Thirsty

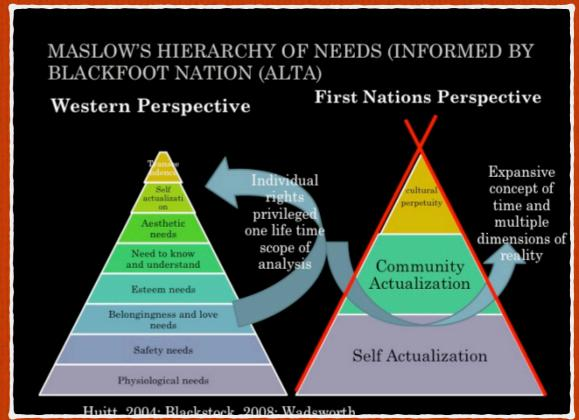


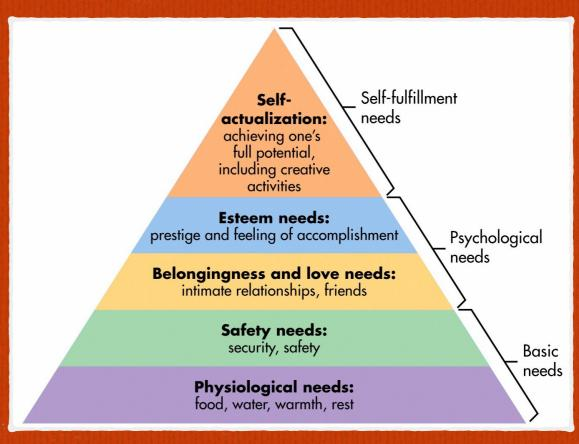
Hella Thirsty

Relationships Self-fulfillment Selfneeds actualization: Relevance achieving one's full potential, including creative activities Responsibility **Esteem needs:** prestige and feeling of accomplishment **Psychological** needs Belongingness and love needs: intimate relationships, friends Safety needs: security, safety **Basic** needs Physiological needs: food, water, warmth, rest

Begin with Maslow (1943)








Relationships

"Students do not care what we know until they know that we care."
-H. Kohl




Research Concurs


ROBERT M. SAPOLSKY

WHY ZEBRAS DON'T GET ULCERS

The Acclaimed Guide to Stress, Stress-Related Diseases, and Coping

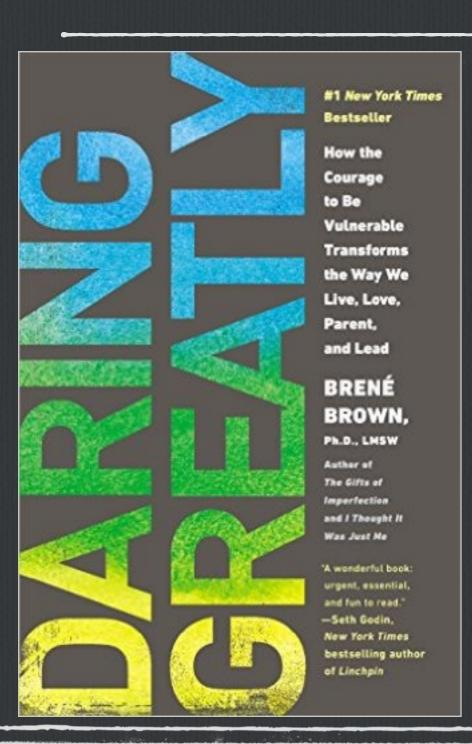


Robert Sapolsky, PhD
Professor of Biological Sciences,
Neuroscience, and Neurosurgery





Again,



Brené Brown, PhD Research Professor College of Social Work University of Houston



...and again.

Nadine Burke-Harris, MD CA Surgeon General


David Williams, PhD
Harvard School of Public Health

Bruce McEwen, PhD
Professor of Neuroscience
Rockefeller University

Elizabeth Blackburn, PhD
Professor of Biology and Physiology
University of California, SF

Relevance

Students' lives, communities,families, & ethnic, cultural, and linguistic histories.



Why does relevance matter?



Why does relevance matter?

Builds knowledge of self (Dee & Pinner, 2016)

Builds self-esteem (Maslow, 1943)

Builds critical hope (Duncan-Andrade, 2009)

Interrupts stereotype threat (Steele, 2010)

Pygmalion or Golem Effect (Rosenthal & Jacobson, 2002)

Critical growth mindset (Dweck, 2006)

Responsibility

Maslow,
Maslow,
Maslow.

Revised and Updated Edition

"Fascinating and upbeat... Dr. Perry is both a world-class creative accentist and a compassionate therapist."—Mary Pipher, Ph.D.

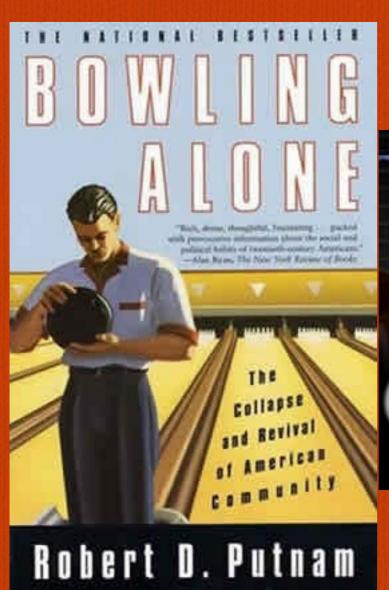
THE BOY
WHO WAS
RAISED
AS A DOG


And Other Stories from a Child Psychiatrist's Notebook

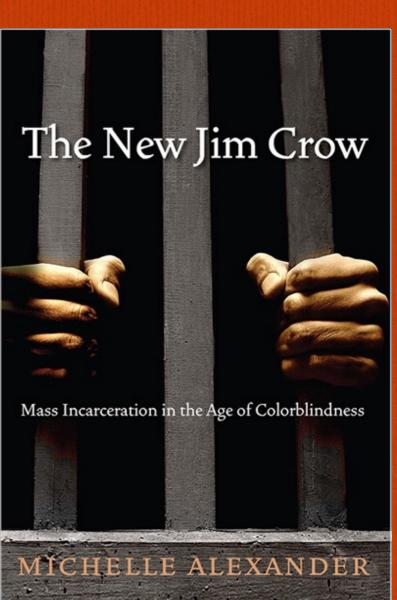
What Traumatized Children Can Teach Us About Loss, Love, and Healing

> BRUCE PERRY, M.D., Ph.D. with MAIA SZALAVITZ


Why does responsibility matter?







What does responsibility look like?



Who wins?

Equality or Equity: Which One Will We Feed?



Jeff Duncan-Andrade, PhD
Professor
San Francisco State University
Twitter: @JDuncanAndrade
Email: jandrade@sfsu.edu